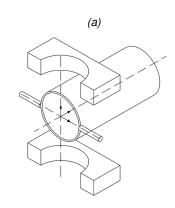
Electromagnetic flow-meter **BAMOMATIC**





- Ranges from 0.1 up to 250 l/min
- 2 Outputs: Analogue and pulse
- No moving parts
- Small dimensions
- High accuracy

APPLICATIONS

- Mechanical and industrial engineering fields
- Cleaning process
- Liquid dosage
- On board skids, etc.

DESCRIPTION

BAMOMATIC is a flowmeter based on the principle of electromagnetic induction to measure flow-rate on electrically conductive liquids (> 20 $\mu S/cm$). It is perfectly suited for dosing or totalizing liquids. Each instrument is calibrated on a bench test at $\pm\,5/1000$ pulses of water at 23 °C. Density of the liquid, its temperature or its pressure have no influence on the measurement; No moving parts in this flow-meter: it ensures operatings without mechanical wear.

The measuring principle is based on Faraday's law (a): In an electromagnetic flow-meter, the liquid section is in a magnetic field created by solenoid coils. Electrode sensors are located on a plane, perpendicular to the magnetic field, in contact with the (conductive) liquid, allowing measurement of the generated voltage. This voltage is directly proportional to the fluid velocity and therefore to the flow-rate (for a constant flow section).

(a): According to Faraday's law, electromagnetism principle, the voltage induced in a moving conductor through a magnetic field, is directly proportional to the conductor speed.

TECHNICAL FEATURES

Electrical connections Built-in 4-pin plug M12x1 Power supply 12 ... 24 V DC ±10 % Consumption Max. 3.6 W ±0.7 % of reading; ±0.3 % of range Accuracy (Factory tests with water at 23 °C) Repeatability ±1% Response time < 100 ms Electrical protection Short-circuit proof; Protection against reverse polarity Signal outputs Push-pull square wave and 4-20 mA Status display Green LED: Flashing proportionnally to the flow-rate Nominal diameter DN 3; DN 8; DN 15; DN 20; DN 25 **Fittings** BSP-M: 3/8"; 1/2"; 3/4"; 1"; 1 1/4" Housing: ABS Materials Fittings and measuring tube: PVDF Option: POM Sealing: EPDM seals Electrodes: Stainless steel 316 L (1.4404) Option: Hastelloy C electrodes and FPM seals Minimum conductivity 20 µS/cm Pressure limits 10 bar at 20 °C; 8 bar at 40 °C; 6 bar at 60 °C Operating temperature Liquid: -10 ... +60 °C Ambient: +5 ... +60 °C; Storage: -15 ... +60 °C IP 65 (cable connected) according EN 60529 Protection

EC Conformity: The instrument meets the legal requirements of the current European Directives.



22, Rue de la Voie des Bans · Z.I. de la gare · 95100 ARGENTEUIL **Tel +33 (0)1 30 25 83 20 Web www.bamo.eu**Fax +33 (0)1 34 10 16 05 E-mail export@bamo.fr

Electromagnetic flow-meter **BAMOMATIC**

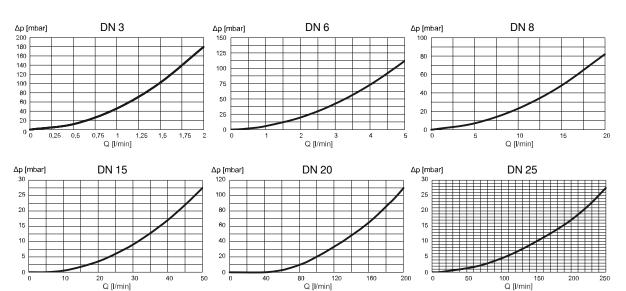
D-775.02-EN-AB

DEB

775-02/1

22-10-2020

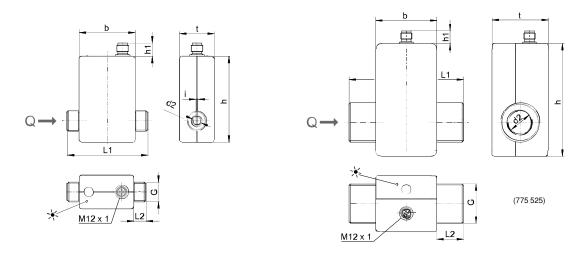
PRESSURE DROP vs. FLOW-RATE



CODE NUMBERS AND REFERENCES

Code	Tube material	Fittings (BSP-M)	DN	Inner Ø [mm]	Range [I/min]	Pulse/I	Resolution [ml/pulse]	
775 503	PVDF	3/8"	3	3	0.1 2	10,000	0.1	
775 506	PVDF	1/2"	8	8x2.5 rectangular section	0.25 5	4,000	0.25	
775 508	PVDF	1/2"	8	8	1 20	1000	1	
775 515	PVDF	3/4"	15	14	2.5 50	400	2.5	
775 520	PVDF	1"	20	18	5 200	200	5	
775 525	PVDF	1 1/4"	25	25	12.5 250	80	12.5	

DIMENSIONS



Code	L1 [mm]	L2 [mm]	G	d2 [mm]	b [mm]	h [mm]	h1	t [mm]	Mass [g]
775 503	85	13	3/8''	Ø3	58	89	13.5	36	360
775 506	85	13	1/2"	Ø8	58	89	13.5	36	360
775 508	85	13	1/2"	Ø8	58	89	13.5	36	360
775 515	90	16	3/4''	Ø 14	58	89	13.5	36	360
775 520	90	16	1"	Ø 18	58	89	13.5	36	360
775 525	122	28.5	1 1/4"	Ø 25	65	120	13.5	60	360



22, Rue de la Voie des Bans · Z.I. de la gare · 95100 ARGENTEUIL

Tel +33 (0)1 30 25 83 20 Web www.bamo.eu

Fax +33 (0)1 34 10 16 05 E-mail export@bamo.fr

Electromagnetic flow-meter **BAMOMATIC**

22-10-2020 D-775.02-EN-AB

DEB

775-02/2